

1701 38TH AVE W PO BOX 257 SPENCER, IA 51301 PHONE: 712-262-4191 FAX: 712-262-0248

SERVICE: 800-841-2222 E-MAIL: ccac@cyclecountry.com

www.cyclecountry.com



ATV BLADE HARDWARE For SUZUKI ATVs

OWNER'S MANUAL

MODEL NUMBER: 15-4581

CUSTOMER MUST RECEIVE A COPY OF THIS OWNERS MANUAL AT TIME OF SALE

© 2005 Cycle Country Accessories Corp.

Rev. 3 10/28/08

THANK YOU FOR YOUR PURCHASE OF OUR



SNOW PLOW

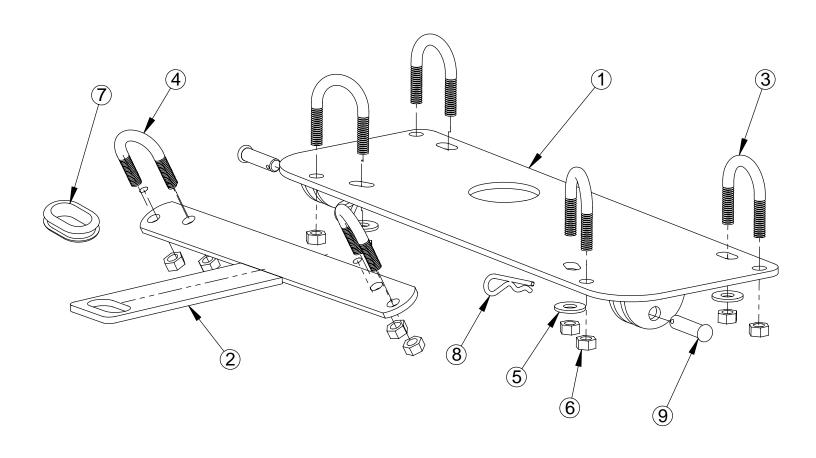
ENCLOSED IN THIS KIT IS THE

ATTACHING HARDWARE KIT

TO HAVE A COMPLETE PLOW ASSEMBLY, YOU MUST HAVE AT LEAST FOUR BOXES:

- 1. MODEL SPECIFIC ATTACHING HARDWARE KIT: TO ATTACH THE UNIVERSAL PUSH TUBE TO ATV.
- 2. UNIVERSAL PUSH TUBE
- 3. BLADE OF YOUR CHOICE (COLOR, STYLE, & SIZE)
- 4. YOUR CHOICE OF BLADE LIFT METHODS,
 - a. UNIVERSAL MANUAL LIFT: #15-0015
 - b. ELECTRIC BLADE LIFT
 - c. USE YOUR WINCH TO RAISE AND LOWER YOUR BLADE.

FOR SERVICE OR TECHNICAL SUPPORT CALL 1-800-841-2222



Model Number 15-4581 Parts List


ITEM NO.	QTY.	PART NO.	DESCRIPTION
1	1	CYC4998	Blade Mount Weldement
2	1	CYC5040	Lift Strap Weldement
3	4	PUR1419	5/16" x 1-1/4" x 2" U-Bolt
4	2	PUR1418	5/16" x 1" x 1-3/4" U-Bolt
5	4	PUR1244	Flatwasher 5/16"
6	12	PUR1275	Locknut 5/16" Nylock
7	1	PUR1475	Rubber Grommet
8	2	PUR1249	#3 Hair Pin
9	2	PUR1209	3/8" Clevis Pin (CP38-1.25)

WARNING

- > Due to reduced ground clearance remove plow Mount Brackets before trail riding.
- > Do not exceed 5 MPH with the blade or its brackets installed
- ♦ Periodically check for wear and tightness of all bolts, nuts and fasteners. Replace or tighten as necessary

All directions referring to the right and the left are when the operator is sitting on the ATV.

Model Number 15-4581 Attaching Bracket Installation Instructions





1. Place the four U-bolts provided over the frame and secure the blade mount weldment (Item 1) as shown in the picture above. Before tightening, be sure that the oil drain plug lines up with the cutout on the plate. If your ATV has a plastic skid plate, it may need to be trimmed.

2. If you are using a Cycle Country manual lift (Model Number 15-0015), refer to the instructions below that reference your model.

Eiger 400 '05-'07

Install the lift strap weldment (Item 2) to protect the plastic grill on the front of the ATV. Using the two U-bolts provided, mount both ends of the lift strap weldment to the frame on the lower side with the support arm facing upward. (See pictures below.) Route the lift strap through the lift strap weldment.





KingQuad 400

The lift strap weldment (Item 2) is not required for this application. Refer to the picture below for routing of your lift strap.





1701 38TH AVE W PO BOX 257 SPENCER, IA 51301 PHONE: 712-262-4191 FAX: 712-262-0248

SERVICE: 800-841-2222 E-MAIL: ccac@cyclecountry.com

www.cyclecountry.com

ONE YEAR LIMITED WARRANTY

For the period of one year from the purchase date Cycle Country Accessories Corporation will replace for the original purchaser, free of charge, any part or parts, when found, upon examination by Cycle Country Accessories Corporation, to be defective in material, workmanship, or both.

All transportation cost incurred by the purchaser in submitting the material to Cycle Country Accessories Corporation for replacement under this warranty must be borne by the purchaser. If Cycle Country Accessories Corporation determines that the product must be returned to the factory for credit please call 1-800-841-2222 for an RMA number and shipping instructions.

The warranty does not apply to parts that have been damaged by accident, alteration, abuse, improper lubrication, normal wear, or other causes beyond Cycle Country Accessories Corporation's control. Products such as engines, electric motors, and actuators may carry an original manufacturer's warranty. Please call Cycle Country Accessories Corporation for information.



Cycle Country Accessories Corporation has been a world-renowned manufacturer of quality ATV products since 1981 and we hope you will enjoy your new Cycle Country accessory.



Check out our other accessories



We're the Industry Snow Blade leader:

48", 54", 60" & 72" Bear Force Straight Blades

52" & 60" State Plows

48", 60" & 72" 'V' Force Plow System

If a winch is what you must have, then you've come to the right place:

1500lb and 2500lb Winches

We also have an extensive line of winch mounts for both Cycle Country and Warn winches

If you need to haul more gear on your quad, check out our baskets:

Front Basket

Rear Basket

Rear Drop Basket

If you need to mow the trail before you go riding one of these will help:

Our 54" finish cut Quick Silver54 can be mounted in front or towed behind your ATV

The 48" Rough Cut will handle your toughest mowing jobs

The Rough Cut 44 provides an economical way to handle all your mowing needs

If you are into deer hunting and want to make a food plot, you will love our 3 Point Hitch & Implements:

Rear Blade Moldboard Plow Spreader

Furrower Rake

Cultivator Disk Harrow

And many more accessories to help you Work Hard and Play Hard:

For more information call us at 1-800-841-2222, or on the web at www.cyclecountry.com